

Performance Tiering Model: Version 2

Commercial Performance - Effective January 2024

The market demands that we change how we think about risk and performance

Action

All commercial payers are pushing for more accountability for outcomes; lowering fee schedules for low performers



Response

- Transparent tiering of the Network
- Exiting low-performing, philosophically misaligned members

Risk = Controllable Opportunity

Collectively, we can pull the right levers to drive performance

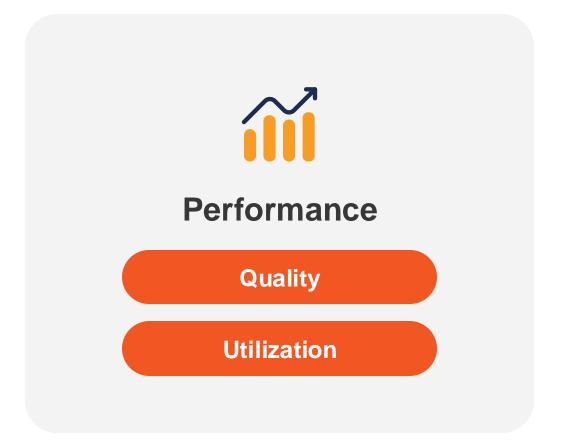


Commercial Performance Tiering Evaluation

Review of Criteria

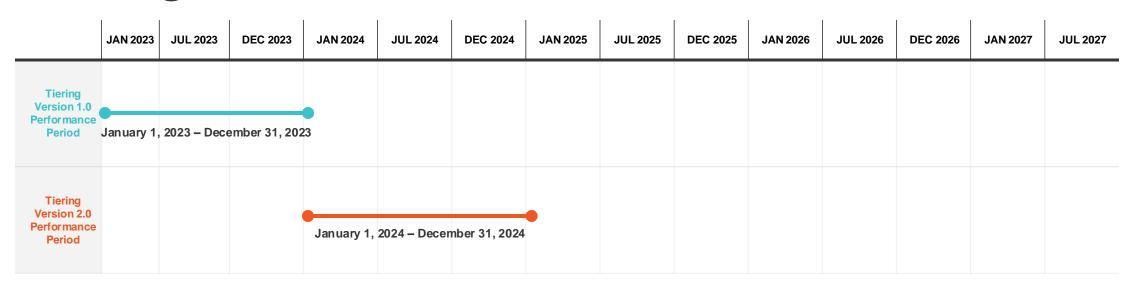


Patient Engagement





Tiering Version Timeline







Adult Model ETX Market

Adult Tiering Model Evolution - ETX

Model 1	Points	Metric	
Engagement	10 points	Working Action Items	
	10 points	Grant EMR Access	
	10 points	Connecting Patients to Care Team	
Performance	10 points	Quality (AWV, BCS, CRC, A1C, A1c<8)	
	10 points	Utilization (Active Patient PMPM, Avoidable ER PMPM, Admitted PMPM, Diabetes/Asthma PMPM)	
	10 points	Quality/Utilization Improvement year over year	

Mod	el 2	Points	Metric	
Engagement	20 points	TOC : Complete follow up appointment with high-risk patients within 15 days of discharge		
	ement	10 points	Connecting very high-risk patients to Care Team	
Performance	10 points	Quality (AWV, BCS, CRC, KED, A1c<8)		
	mance	10 points	Utilization (Active Patient PMPM ONLY)	
	10 points	Quality/Utilization Improvement year over year		



Engagement Metrics in TIN Evaluation (Adult - ETX)

Metric #	Metric	Metric Description	Score
1	Focused Transition of Care	65% of active high-risk patients * must complete a PCP or specialist appointment within 15 days post- discharge from an inpatient hospital admission.	0 = No 20= Yes
2	Connect High Risk Patients to the Care Team	Connect 5% of identified very high-risk patients** for the measurement year to the Catalyst Care Team.	0 – 10***

^{*}High-risk patient definition: Patients with a payer risk score of 50+



^{**}Very high-risk patient definition: Patients with 3 or more chronic conditions AND a payer risk score of 75+

^{***}Metric 2 example: If 6 out of 10 physicians at a practice sent 5% of high-risk patients to the Care Team, the TIN would receive a score of 6.

Performance Metrics Included in TIN Evaluation (Adult - ETX)

Metric #	Metric	Metric Description	Score
3	Percentage of Quality Metrics Met in Performance Year	Scores assigned based on overall percentage of quality metrics met	0 – 10*
4	Percentage of Utilization Metrics Met in Performance Year	Scores assigned based on overall percentage of utilization metrics met	0 – 10*
5	Did TIN Improve Quality and/ or Utilization from prior performance year?	Results taken from all performance metrics to understand TIN improvement year to year	0 = No 5 = Q or U Improvement 10 = Q and U Improvement

^{*} Score based on percentage in relation to peers (i.e., Top 10% = 10 points, Top 20% = 9 points...etc.)



Performance Measures (Adult Model - ETX)

Included Quality Measures:

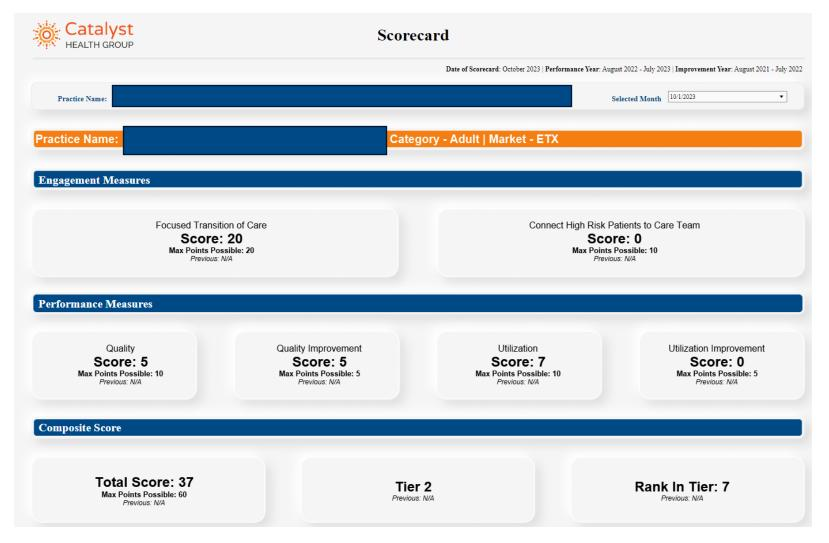
- 1. Annual Wellness Visit
- 2. Breast Cancer Screening
- 3. Colorectal Cancer Screening
- 4. Kidney Evaluation Diabetics (KED)
- **5.** A1c in Control (<8%)



1. Active Patients PMPM



Enhanced Scorecard – Adult ETX





Tiering Version Timeline

